## legacie



## The Summit 145 Luxury Apartments











#### **Schedule of Accommodation**

#### **Basement**

- Car parking 45 no. spaces
- Lift access
- Plant

#### **Ground Floor**

- Commercial units
- Gymnasium
- 2 no. 1 Bedroom Apartments
- Comms Room
- Refuse store
- Cycle store
- Plant
- Sub-station
- Hard and soft landscaping

#### Floors 1 - 10

- 70 no. 1 Bedroom Apartments
- 73 no. 2 Bedroom Apartments
- Roof terraces

#### New Build Development to Create Residential Apartments Commercial Units & Basement Parking

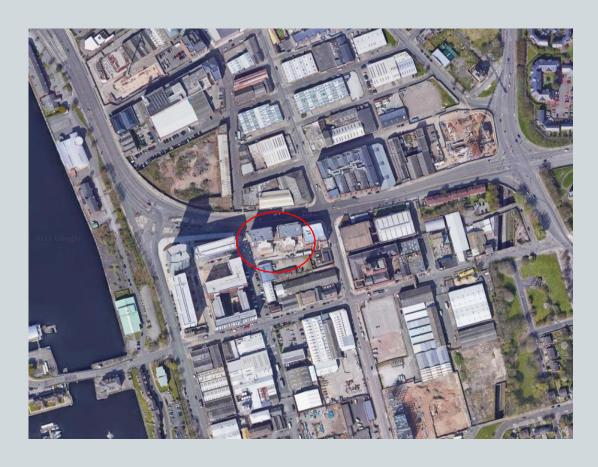



Land at corner of Parliament Street & Caryl Street, Liverpool L8 5RW

### The eight & eleven storey new build development generally comprises:

- Excavation and formation of new foundations
- Below and above ground drainage
- New ground supported and part suspended concrete floor slab
- New concrete ramp access to basement parking
- Ten and Eleven storey steel frame structure
- External clad and glazed envelope
- Suspended metal deck and concrete floors
- Flat roof structures and finishes
- Aluminium curtain walling, external windows and doors and shopfronts
- External balconies and balustrades
- Internal sub-division of commercial units, gym and apartments with non-loadbearing block and stud partitions
- Installation of plumbing services and mechanical services
- Installation of electrical services
- · Installation of new lift car access
- Installation of kitchen and sanitary fittings
- · New internal finishes, joinery fittings and decorations
- · Repairs and making good building fabric and internal finishes to the partially completed building

#### Site Location





Aerial view of The Summit site location

Aerial view of The Summit site location


## **Building Structure**

The Summit, Liverpool New Build Development

# Sub-Structure & Super-Structure Construction Progress

	Original Scheme	On-site Progressi
Underground drainage	100% complete	100% complete
Floor slab construction	100% complete	100% complete
Steel frame structure	100% complete	100% complete
Upper suspended steel floor structure	100% complete	100% complete
Internal staircase structure	100% complete	100% complete
Sub-structure masonry walls	100% complete	100% complete
Fire coating steel framework	95% complete	95% complete
Structural framework forming external walls	100% complete	100% complete
Scaffolding & mast climber access	100% complete	100% complete
Flat roof structure	100% complete	100% complete
Flat roof coverings including balconies	95% complete	95% complete
Weatherboarding	100% complete	100% complete
External windows /doors & curtain walling	90% complete	90% complete
External wall insulation & cladding	80% complete	95% complete
External wall insulation & cladding investigation & repair	0% complete	90% complete
Mansafe system	98% complete	98% complete
Brickwork & insulation to elevations	80% complete	35% complete





Parliament Street site view

External cladding remedial works



Parliament Street site view



Parliament Street site view



Caryl Street site view



Caryl Street site view






External cladding

Ground Floor curtain walling




Brindley Street - External brickwork



Brindley Street - External brickwork




External cladding remedial works




Brindley Street - External brickwork





Brindley Street - External brickwork

Ground Floor entrance doors installed





External brickwork installed to basement ramp

External cladding remedial works







Temporary working platform for brickwork installation

## Internal Fit-out


The Summit, Liverpool New Build Development

### Internal Fit-out Construction Progress

	Original Scheme	On-site Progression
Core drilling for services	100% complete	100% complete
Riser installation	100% complete	100% complete
Lift installation	98% complete	98% complete
Above ground drainage	95% complete	95% complete
Partition walls installation	100% complete	100% complete
Apartment ceiling installation	100% complete	100% complete
Plaster finishes walls and ceilings	100% complete	100% complete
First fix electrical	100% complete	66% complete
First fix plumbing and heating	90% complete	69% complete
Kitchen units and appliances	60% complete	31% complete
Doorframes	70% complete	72% complete
Skirting and architrave	60% complete	77% complete
Bathroom sanitary fittings	60% complete	76% complete
Wall and floor tiling	60% complete	85% complete
Carpet and floor finishes	50% complete	78% complete
Doors and ironmongery	50% complete	72% complete
Decorations	50% complete	65% complete
Second fix electrical	60% complete	46% complete
Second fix plumbing and heating	60% complete	47% complete
General fixtures and fittings	0% complete	0% complete

MARCH 2022






Internal Doors stored Insulation stored


MARCH 2022





Attenuation crates stored Doorframes stored





Ground Floor - Partitions installed & boarded one side


Ground Floor - VCL installed







Ground Floor - Apartment construction commenced



Ground Floor - Apartment construction commenced




Ground Floor - Apartment construction commenced




Ground Floor - Partitions installed & boarded one side



Ground Floor - Partitions installed & boarded one side




Ground Floor - Entrance doors installed



Ground Floor - Apartment construction commenced


MARCH 2022







Setting out partitions Doorframes installed

MARCH 2022





Handrail & Balustrade Handrail & Balustrade



Ceilings boarded to circulation areas

Ceilings boarded to circulation areas





Ceilings decorated to circulation areas

Ceilings decorated to circulation areas





Ceilings decorated to circulation areas

Fire doors installed



Fire door installed to staircase landing area



Fire doors installed to circulation areas



Fire door installed to staircase landing area



Fire doors installed to circulation areas






Kitchens installed

Internal doors & ironmongery


MARCH 2022





Kitchens installed Kitchen / Lounge finishes





Walls decorated

Kitchen / Lounge walls & ceilings decorated



Bedroom awaiting carpet installation

Carpets installed & protected



Apartment walls & ceilings plaster skimmed

Bathroom sanitary items installed



Bathroom sanitary items installed



Bathroom sanitary items installed





Bedroom walls and ceilings decorated

Apartment feature wall

MARCH 2022





Kitchen installed Kitchen installed





Bedroom feature wall

Kitchen / Lounge ceiling decorated






Kitchen units onsite for installation

Kitchen Sink & tap






Laminate flooring installation ongoing

Laminate flooring installation ongoing





Kitchen 2<sup>nd</sup> fix lighting installed

Kitchen / Lounge 2<sup>nd</sup> fix lighting installed





Bedroom ceiling decorated

Bedroom feature wall





Bedroom radiators installed


Bedroom feature wall






Bedroom door & ironmongery

Bedroom 2<sup>nd</sup> fix lighting





Kitchen / Lounge Finishes

Bedroom finishes

MARCH 2022





Bedroom feature wall Bedroom feature wall



Water cylinder



Heating ventilation system & water cylinder





Bathroom sanitary items

Shaving socket installed





Internal door ironmongry

Radiators installed

## The Summit, Liverpool

PLEASE CONTACT



W W W . L E G A C I E . C O . U K

By Appointment Only
Unit 4 Connect Business Village
Liverpool, L5 9PR
+44 (0) 151 207 9990